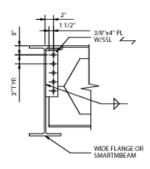
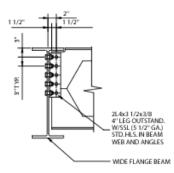
TYPICAL CAD DETAILS

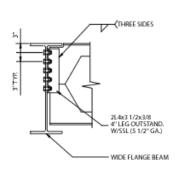
You may download the following drawings in AutoCad .dwg format by visiting www.cmcsteelproducts.com



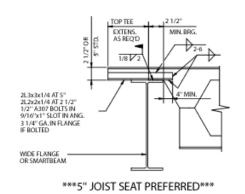
BEAM-TO-BEAM SHEAR TAB CONX.



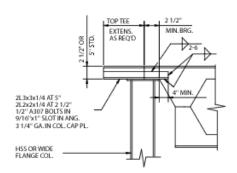
BEAM-TO-BEAM BOLTED-BOLTED CLIP ANG. CONX.



BEAM-TO-BEAM BOLTED-WELDED CLIP ANG. CONX.

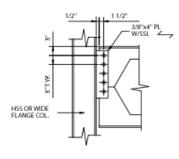


BEAM-TO-BEAM SEATED CONX.

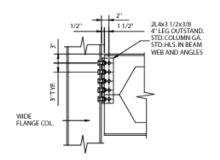


5" JOIST SEAT PREFERRED

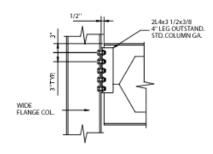
BEAM-TO-COLUMN SEATED CONX.



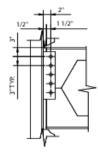
BEAM-TO-COLUMN SHEAR TAB CONX.



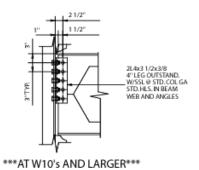
BEAM-TO-COLUMN BOLTED-BOLTED CLIP ANG. CONX.



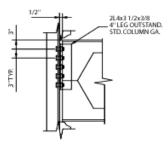
BEAM-TO-COLUMN BOLTED-WELDED CLIP ANG. CONX.



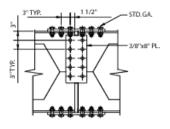
BEAM-TO-COLUMN WEB SHEAR TAB CONX.



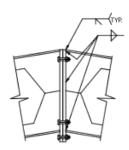
BEAM-TO-COLUMN WEB BOLTED-BOLTED CLIP ANGLE CONX.



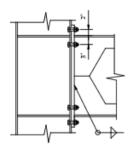
BEAM-TO-COLUMN WEB BOLTED-WELDED CLIP ANGLE CONX.



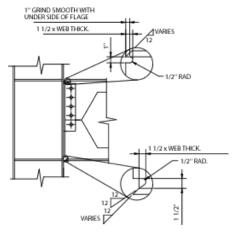
BEAM-TO-BEAM FLANGE PLATE MOMENT CONX.



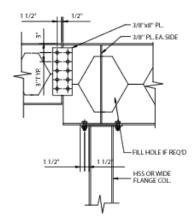
BEAM-TO-BEAM WELDED END PLATE MOMENT CONX.



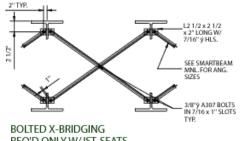
BEAM-TO-COLUMN BOLTED-END PLATE MOMENT CONX.



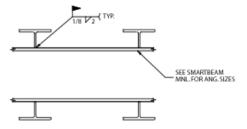
BEAM-TO-COLUMN FIELD WELDED MOMENT CONX.



BEAM-TO-BEAM SHEAR SPLICE CONX.



REQ'D ONLY W/JST. SEATS



FIEDLD WELDED HORIZONTAL BRIDGING (FOR UPLIFT/CONSTRUCTION LOADS)